
MAKE A PAPER TULIP CARD



Create a paper tulip flower. Try making several with different papers/old magazines to create a colourful garden scene.

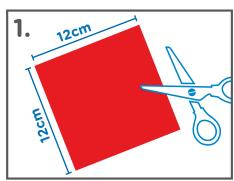
You will need: bright paper or cut out

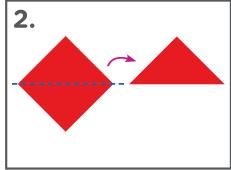


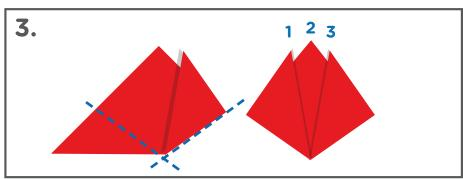
scissors colouring pens and glue

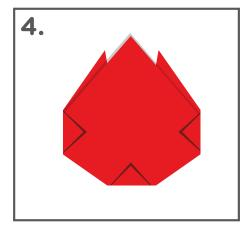



- 1. Cut out a square of paper 12cm x 12cm.
- 2. Fold into a triangle.
- **3.** Fold the corners up to the top so that you can see the 3 spikes.
- **4.** Turn over and fold in the corners at the sides and bottom.
- **5.** Attach to a card and draw the stem and leaves.











#BoredomBusters

rainbowtrust.org.uk