## **SALT BINGO**

## RAINBOW TRUST

SUPPORTING FAMILIES WITH A SERIOUSLY ILL CHILD







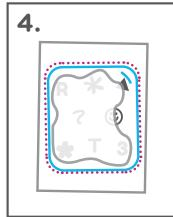
## Make home learning fun with some salt bingo!

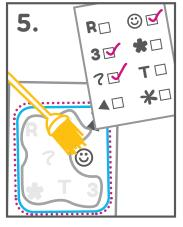
- 1. Put 1 bit of paper under the glass dish and draw round it.
- 2. Within the dish shape, draw a series of symbols, letters or numbers spaced apart (this is the treasure to find!).
- **3.** Draw the same symbols, letters or numbers on a separate bit of paper this will be the bingo sheet.
- **4.** Fill the glass dish with a layer of salt to cover the bottom, and place the treasure sheet under the dish.
- 5. Let your child have fun with a spoon or brush trying to find the treasure when they find a match, they can tick the bingo sheet. When they find them all shout BINGO!
- **6.** You can also try with maths questions on the bingo sheet, and hide the answers as treasure!

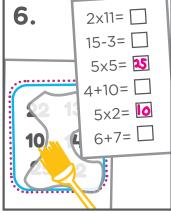
1.











#BoredomBusters

rainbowtrust.org.uk